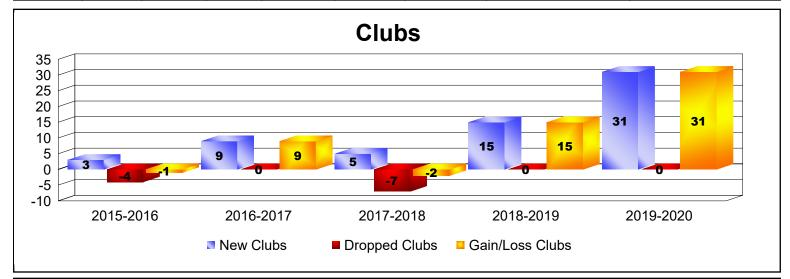
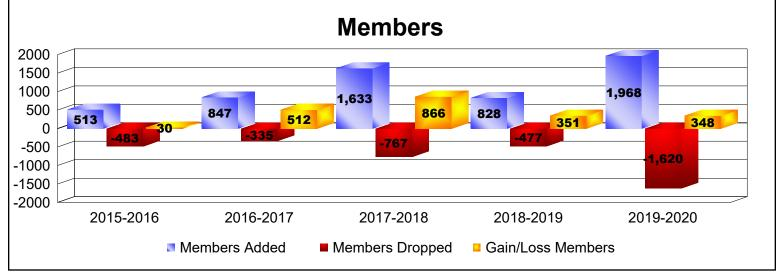
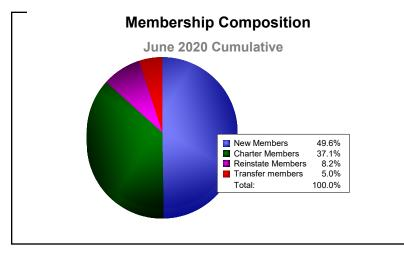
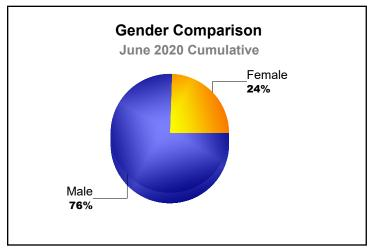
District 324B5 As of June 2020 Cumulative

Year	New Clubs	Dropped Clubs	Gain/ Loss Clubs	New Members	Charter Members	Reinstate Members	Transfer Members	Total Member Added	Total Members Dropped	Gain/ Loss Members
2015-2016	3	-4	-1	312	133	50	18	513	-483	30
2016-2017	9	0	9	545	228	67	7	847	-335	512
2017-2018	5	-7	-2	1290	162	162	19	1633	-767	866
2018-2019	15	0	15	366	362	95	5	828	-477	351
2019-2020	31	0	31	977	731	162	98	1968	-1620	348
Average	13	-2	10	698	323	107	29	1158	-736	421









MBR0065 Page 1 of 1 7/7/2020 3:43:18AM